

SB10200

Technical Data Data Sheet N0887, Rev. A RoHS 🗭

SB10200 SCHOTTKY RECTIFIER Features

- Schottky Barrier Chip
- Guard Ring Die Construction for Transient Protection
- High Current Capability
- Low Power Loss, High Efficiency
- High Surge Current Capability
- For Use in Low Voltage, High Frequency Inverters, Free Wheeling, and Polarity Protection Applications
- Terminals finish: 100% Pure Tin
- This is a Pb Free Device
- All SMC parts are traceable to the wafer lot
- Additional testing can be offered upon request

Applications

- Switching power supply
- Converters
- Free-Wheeling diodes
- Reverse battery protection
- Disk drivesBattery charging
- Maximum Ratings@Tc=25°C unless otherwise specified

Characteristics	Symbol	Condition	Max.	Units
Peak Repetitive Reverse Voltage Working Peak Reverse Voltage DC Blocking Voltage	V _{RRM} V _{RWM} V _R	-	200	V
Average Rectified Forward Current	I _{F (AV)}	50% duty cycle @T _A =75°C, rectangular wave form	10	А
Peak One Cycle Non-Repetitive Surge Current	I _{FSM}	8.3 ms, half Sine pulse	200	А

Electrical Characteristics:

Characteristics	Symbol	Condition	Тур.	Max.	Units
Forward Voltage Drop*	V _{F1}	V _{F1} @ 10A, Pulse, T _J = 25 °C		1.10	V
	V _{F2}	@ 10A, Pulse, T _J = 125 °C	0.70	0.90	V
Reverse Current*	I _{R1}	$@V_R = Rated V_R, Pulse, T_J = 25 °C$		1	mA
	I _{R2}	$@V_R$ = Rated V _R , Pulse, T _J = 125 °C	0.4	7.0	mA
Series Inductance	Ls	Measured lead to lead 5 mm from package body	8.0	-	nH
Voltage Rate of Change	dv/dt	-	-	10,000	V/μs

* Pulse width < 300 µs, duty cycle < 2%

- China Germany Korea Singapore United States •
- http://www.smc-diodes.com sales@ smc-diodes.com •

Circuit Diagram



DO-201AD



Technical Data Data Sheet N0887, Rev. A

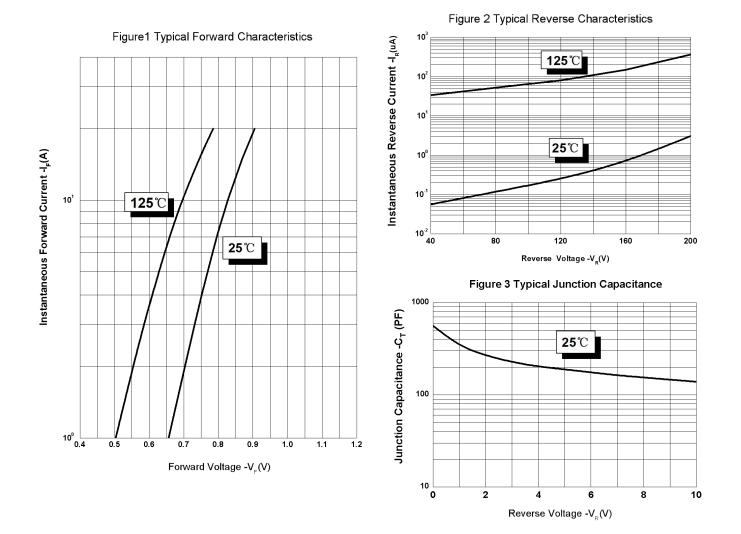


RoHS 🗭

Thermal-Mechanical Specifications:

Characteristics	Symbol	Condition	Specification	Units
Junction Temperature	TJ	-	-55 to +150	°C
Storage Temperature	T _{stg}	-	-55 to +150	°C
Typical Thermal Resistance Junction to Ambient	$R_{ heta JA}$	DC operation	10	°C/W
Approximate Weight	wt	-	1.02	g

Ratings and Characteristics Curves



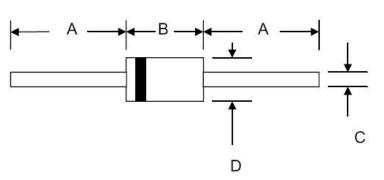


Technical Data Data Sheet N0887, Rev. A





Mechanical Dimensions DO-201AD



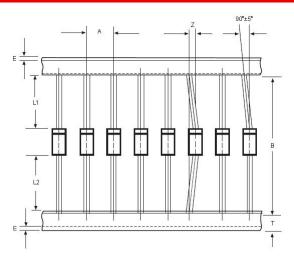
CYMPOL	Millim	Millimeters		Inches		
SYMBOL	Min.	Max.	Min.	Max.		
А	25.4	-	1.000	-		
В	8.50	9.50	0.335	0.374		
С	1.2	1.3	0.048	0.052		
D	5.0	5.6	0.197	0.220		

Ordering Information

Device	Package	Shipping
SB10200	DO-201AD (Pb-Free)	1250pcs / tape
SB10200TA	DO-201AD (Pb-Free)	1250pcs / tape

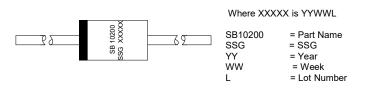
For information on tape and reel specifications, including part orientation and tape sizes, please refer to our tape and reel packaging specification.

Carrier Tape Specification DO-201AD



SYMBOL	Millimeters		
	Min.	Max.	
А	9.50	10.50	
В	50.9	53.9	
Z	-	1.20	
Т	5.60	6.40	
E	-	0.80	
IL1-L2I	-	1.0	

Marking Diagram





Technical Data Data Sheet N0887, Rev. A





DISCLAIMER:

1- The information given herein, including the specifications and dimensions, is subject to change without prior notice to improve product characteristics. Before ordering, purchasers are advised to contact the SMC Diode Solutions sales department for the latest version of the datasheet(s).

2- In cases where extremely high reliability is required (such as use in nuclear power control, aerospace and aviation, traffic equipment, medical equipment, and safety equipment), safety should be ensured by using semiconductor devices that feature assured safety or by means of users' fail-safe precautions or other arrangement.

3- In no event shall SMC Diode Solutions be liable for any damages that may result from an accident or any other cause during operation of the user's units according to the datasheet(s). SMC Diode Solution assumes no responsibility for any intellectual property claims or any other problems that may result from applications of information, products or circuits described in the datasheets.
 4- In no event shall SMC Diode Solutions be liable for any failure in a semiconductor device or any secondary damage resulting from use

at a value exceeding the absolute maximum rating.

5- No license is granted by the datasheet(s) under any patents or other rights of any third party or SMC Diode Solutions.
6- The datasheet(s) may not be reproduced or duplicated, in any form, in whole or part, without the expressed written permission of SMC Diode Solutions.

7- The products (technologies) described in the datasheet(s) are not to be provided to any party whose purpose in their application will hinder maintenance of international peace and safety nor are they to be applied to that purpose by their direct purchasers or any third party. When exporting these products (technologies), the necessary procedures are to be taken in accordance with related laws and regulations..

• China - Germany - Korea - Singapore - United States •

http://www.smc-diodes.com - sales@ smc-diodes.com -